


Created for energy, designed for YOU

Available in Choice of 12 x Colours



Why Glass/Glass technology?

Glass/Glass (G/G) modules are produced by laminating PV cells between two glasses, instead of standard glass and plastic.

In comparison with standard modules, the same glass material resistance and heat dispensing is more durable in fluctuating temperatures, hot and humid climate zones, ensuring 30-40 years lifetime.

Unlike other G/G modules in the market, Solar Electric uses innovative edge-sealant tech-nology to protect PV cells from humidity.

PV cells are manufactured in-house using advanced technologies ensuring elimination of potential induced degradation (100% PID free cells).

Both cells and modules are manufactured using green energy – geothermal, solar and hydro power.

Glass/Glass Model No STKM - 60 - 280 280Wp Monocrystalline 60 cell module

Glass/Glass modules – advanced choice for those who look for durability, safety, efficiency.

KEY FEATURES



30+ year lifetime. Edge-sealant protection assures superior atmospheric and humidity resistance.



Back glass instead of plastic assures durability and robust protection against UV, moisture, ammonia and salt corrosion.



Higher heat dispensing. Glass is better thermal conductor than plastic back-sheet in standard modules ensuring higher efficiency in hot climate.



Possibility to **bond the PV modules** with adhesive material.



100% PID free cells. Potential induced degradation is eliminated at cell level using PVB lamination foil.



Wider light spectrum absorbed. PVB lamination foil utilise light spectrum starting from 280nm.



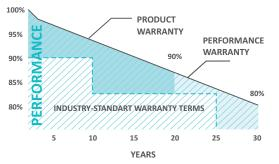
Customised choice. Range of dimensions, forms, colours and efficiency for BIPV solutions.

RELIABLE QUALITY

- Positive power tolerance 0-3%
- 100% double sorting ensures modules are defect free
- Fully automated production lines eliminates human mistakes
- 100% Manufactured and assembled in EU

MANUFACTURER WARRANTY

- 15 years product warranty
- 30 years performance warranty
- Minimum 90% output at 20 years
- Minimum 80% output after 30 years





Created for energy, designed for YOU

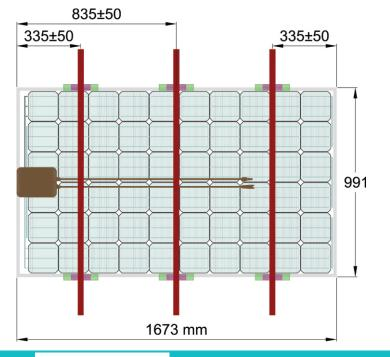
MECHANICAL PARAMETERS

Cell (mm)	Mono 156x156
Weight (kg)	20.5 (approx)
Dimensions (L×W×H) (mm)	1673x991x5,4
Cable Cross Section Size (mm ²) / Plugs	6 / MC4 compatible
No. of Cells in the Line	60 (10x6)
Junction Box	Huber+Suhner J-Box
Front / Back Glass (mm)	2,1 / 2,1
Packaging Configuration	16 per pallet

ELECTRICAL PARAMETERS

ТҮРЕ	STKM-60-280	
Rated Maximum Power at STC (Wp)	280	
Open Circuit Voltage (Voc/V)	38.80	
Maximum Power Voltage (Vmp/V)	31.40	
Short Circuit Current (Isc/A)	9.01	
Maximum Power Current (Imp/A)	8.60	
Module Efficiency [%]	18.20	
Power Tolerance	0+3%	
Temperature Coefficient of Isc (alsc)	+0.05%/ C	
Temperature Coefficient of Voc (βVoc)	-0.34%/ C	
Temperature Coefficient of Pmax (γPmp	-0.42%/ C	
STC Irradiance 1000W/m ² , Module Temperature 25 °C, AM 1.5		
Fire safety	VDE-AR-E 2100-712	

Produced according to IEC 61215:2005, IEC 61730: 2004 standard

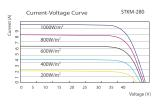


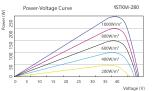
Glass/Glass Model No STKM - 60 - 280 280Wp Monocrystalline 60 cell module

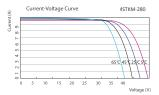
WORKING CONDITIONS

Maximum System Voltage	DC 1000V (TÜV)
Operating Temperature	-40 °C~+85°C
Maximum Reverse Current	15A
Maximum Static Load, Front (wind / snow)	
NOCT	43,6°C
Application Class	Class A

I-V CURVE







ENGINEERING DRAWING

The module is certified with Alumero Click 5.0 L-100 clamps.

Approved for:

- 2400 Pa snow load

- 5400 Pa wind load

clamp area

clamp mounting area

Solar Electric

Tel: 0044 (0) 208 515 2776. Email:sales@solarelectricuk.com www.solarelectricuk.com